

EDYC club conference on race involvement

Pre season what you must know to race and assist races.

Wed, Thur, 13 & 14 April 22 at 19:30 Zoom.



EDYC Conference Covers:-

Basics

- The Fundamental Rules
- EDYC not the Olympics
- Safety club rules
- Self policing

Club Race organisation inc calendar - NoR

- The volunteer team
- Your timetable
- Starts and flags Via SIs
- RO Race Officer guide booklet work through
- Covid impacts some headings
- Results presentation and year end Prizes

Racing Charter

Applies equally to everyone involved in sailboat racing

Principles

Why?

Fair Racing fairly: organisers and

officials agree to provide fair racing; support persons agree to encourage fair racing and uphold

Foul, abusive, aggressive

or behaviour, or a lack of respect for others and their

roperty, will not be

and discriminatory language



addressed in a manner by those tools for achieving a fair

behave inappropriately, can

Provides a all-round

Respect Accountability Ensures sailboat racing is fair, welcoming and inclusive to all

> framework for enjoyment

Encourages life Iona sailboat racing

In Practice

What YOU should expect

Racing that is inclusive, fair, enjoyable and safe.

Facilities, organisation and race management of acceptable standards and appropriate to the event.

Opportunities to give feedback.

Prompt resolution of any disputes.

What is expected of YOU



Courtesy and respect to other competitors, officials and other water users, both afloat and ashore.

Compliance with rules; taking a penalty when required by the rules.

Use of provided tools to resolve any disputes.

The RYA encourages the use of the following tools...

for the resolution of Racing Disputes:

Post-Race Advisorv Hearings Arbitration Hearings Penalty

RYA Protest for Unacceptable Behaviour: Rule 2

Rule 69 Protest Hearing



RYA Racing charter https://www.rya.org.uk/racing /rules/racing-charter

A link to the RRS

https://www.sailing.org/insideworld-sailing/rulesregulations/racing-rules-of-sailing/



- Mooring buoys must be named very important
- Insurance £3 Million develop reasons
 This includes punts, canoes/kayaks to be insured
- Handicap systems PY, IRC and NHC introduce and outline
- Plus one design classes, L17, W and Impala



Safety – club rules and SIs

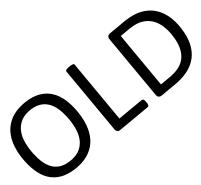
15 SAFETY

- **15.1** All Dinghy 1 and Dinghy 2 class boats must fulfil class rules concerning buoyancy, means for bailing, towropes and means of manual propulsion (paddles).
- **15.2**. RRS 40 is amended to read: All dinghy sailors must wear an adequate personal flotation device while racing. Wetsuits and drysuits are not personal flotation devices.
- 15.3 All keelboats must carry the following safety equipment while racing: Engine (in-board or out-board), fuel for 1 hour motoring, sail number on mainsail, fire extinguisher, bucket and lanyard, warp (2 x LOA of boat), torch, adequate anchor and warp, foghorn, personal floatation devices for all crew members and First Aid equipment.
- **15.4** Boats must accept help if so directed by a safety crew. Non-acceptance of such help shall result in disqualification.

The course selection

course	wind	marks to	course	changed course
code	Directio	n		
AA	N	varies	9s 10s 2s Up	Ts Ns 2s Up
AB	N	Star	9 N 2	T N 2
AC	N	Star	T N 6	T U D
AD	N	Star	T N D	T 8 X
AE	N	Star	V 8 U D	V 8 X
AF	VARIES		R O instructs	
BA	NE	Star	5 N 2	5 U 3
BB	NE	Star	8 U 3	8 3





Available in EDYC downloads

BB	NE	Star	8 0 3	8 3	
CA	E	Star	10 11 3	5 U 3	
CB	E	Star	5 N 3	5 3	D' - I I
CC	E	Star	Y 2 3	Y D 3	Dinghy only
DA	SE	Port	11 10 T	N 5 T	
DB	SE	Port	11 5 V	5 V	
DC	SE	Port	N 5 V	U 5 V	
DD	SE	Port	X 8 V		
EA	S	varies	Us 2p 10p 9p	Us 2p Np Tp	
EB	S	Port	6 N T	UT	
EC	S	Port	U 8 T	X 8 V	
ED	S	Port	X 8 V		
FA	SW	Port	2 11 5	2 N 5	
FB	SW	Port	2 N 5	2 U 8	
FC	SW	Port	D U 8		Dinghy only
					0,,,
GA	W	Port	3 11 10	3 U T	
GB	W	Port	3 N 5	3 5	
GC	W	Port	3 N		
GD	W	Port	3 2 Y	3 D Y	Dinghy only
<u> </u>	**	1010	3 2 1	3 0 1	Diligity Office
НА	NW	Star	V 10 11	VNU	
HB	NW	Star	V 5 11	V 5 N	
HC	NW	Star	V 5 N	V 5 U	
HD	NW	Star	V 8 X		Dinghy only

	EAST	DOWN	YACHT	CLUB	
	Club	Racing	Courses	_	
			Final 11 April 22	changes from 21 h	nighlighted
course	wind	leave	course	shortened	
code	Direction	marks to		course	
AA	N	varies	9s 10s 2s Up	Ts Ns 2s Up	
AB	N	Star	9 N 2	T N 2	
AC	N	Star	T N 6	TUD	
AD	N	Star	TND	T 8 X	
AE	N	Star	V 8 U D	V 8 X	
AF	VARIES		R O instructs		
BA	NE	Star	5 N 2	5 U 3	
BB	NE	Star	8 U 3	8 3	
CA	E	star	10 11 3	5 U 3	
CB	E	star	5 N 3	5 3	
CC	E	star	N 3	Y D 3	Dinghy only
-		3101			Dingity Othy
DA	SE	Port	11 10 T	N 5 T	
DB	SE	Port	11 5 V	5 V	
DC	SE	Port	N 5 V	U 5 V	
DD	SE	Port	X 8 V		
EA	S	varies	Us 2p 10p 9p	Us 2p Np Tp	
EB	S	Port	6 N T	UT	
EC	S	Port	U 8 T	X 8 V	
ED	S	Port	X 8 V		
FA	sw	Port	2 11 5	2 N 5	
FB	SW	Port	2 N 5	2 U 8	
FC	SW	Port	D U 8	200	Dinghy only
10	344	TOIL	000		Diligny only
GA	W	Port	3 11 10	3 U T	
GB	w	Port	3 N 5	3 X 5	
GC	w	Port	3 N		
GD	w	Port	3 U 8	3 D Y	Dinghy only
HA	NW	Star	V 10 11	VNU	
НВ	NW	Star	V 5 11	V 5 N	
		_			

V 5 N V 8 X V 5 U

Dinghy only

Available in EDYC downloads

HC

HD

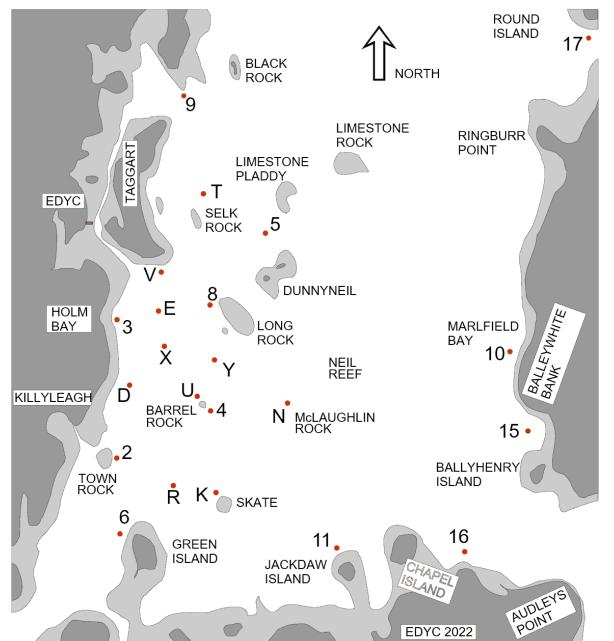
NW

NW

Star

Star

MARKS FOR EDYC CLUB RACING



EDYC 2022



Available in EDYC downloads



A Cruiser 1 competitor timetable

Wed
18:30 use tender and go out to moored boat
19:00 Sails prepared go to Start Area – tune rig
19:17 Sequence start (first flag) X lowered
19:20 Cruiser 1 warning
19:23 Cruiser 1 Start
19:26 Cruiser 2 Start,
19:29 Dinghy 1 Wayfarer Start (13:45 2nd Rce)
19:32 Leisure 17 Start
19:35 Dinghy 2 Start

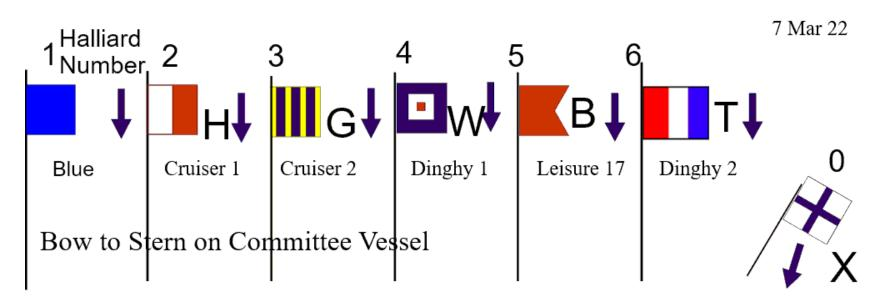


A Dinghy 1 competitor timetable

Sat	Wed		
13:00	18:00 Get cover off boat, boat to top of slip		
13:15	18:15 Start Changing		
13:30	18:30 Leave Slip		
14:00	19:00 Arrive Start Area		
14:17	19:17 X lowered indicating sequence commencing in 3 mn		
14:20	19:20 Cru 1 warning		
14:23	19:23 Cru 1 start		
14:26	19:26 Cruiser 2 Start		
14:29	19:29 Dinghy 1 Wayfarer Start		
14:32	19:32 Leisure 17 Start		
14:35	19:35 Dinghy 2 Start		



EDYC 2022 RO FLAG CHART STARTS



Additional flags



X INDIVIDUAL RECALL FIRST SUBS - GENERAL RECALL





Now means be alert for communication of Search and Rescue Instructions



AP POSTPONEMENT



Flag C - change - course change





Auto hoot – very simple to use Hoots at 3 mn intervals when turned on

What happened when something goes wrong? In relation to your boat or crew



- Breakages/omissions accidents own steam
- Especially if a cruiser remedy the problem without safety boat
- Injury assistance club assistance
 - External assistance Mayday see next slide
- Scoop and run get personnel to shore

Collisions

Grounding

Capsise

15.4 Boats must accept help if so directed by a safety crew. Non-acceptance of such help shall result in disqualification.

This Mayday card is for you to download and modify. Click 'File' and 'Save as' Word document. Keep it by your VHF.

Note that VHF DSC procedures vary between manufacturers; check the instructions for your own set. All use is at your own discretion.



MAYDAY - EMERGENCY VHF RADIO PROCEDURE - DSC Use only when there is imminent and grave danger to life or vessel

VESSEL NAME:

MMSI:

CALL SIGN:

Check radio is switched on at PANEL and SET.

Select Channel 16 and High Power.

Lift the cover on the red **DISTRESS** button and press the button through the countdown.

Wait 15 seconds. If there is no reply, press the transmit button on the handset and say SLOWLY:

- •MAYDAY, MAYDAY, MAYDAY
- •THIS IS . . . Yacht Name 3 times

CALL SIGN..... MMSI

•MAYDAY . . . Yacht - Name

CALL SIGN..... MMSI

- •MY POSITION IS . . . latitude and longitude, or a true bearing and distance from a known point. Don't guess.
- · I AM . . . state the nature of distress
- · I REQUIRE IMMEDIATE ASSISTANCE
- I HAVE . . . (number) of people on board
- •INFORMATION . . . such as liferaft, flare fired, etc
- •OVER this means 'reply to me'

Release Transmit button.

Listen on Channel 16. If you hear nothing repeat the call.

Available on WEB



Covid impacts

- Site
- Committee Boat manning
- Safety Boat manning

Competitors must comply with legislation in force. Current advice available on RYANI website

https://www.rya.org.uk/rya-regions/rya-ni/knowledge-base/Pages/COVID-19-Informaton.aspx



Social Distancing influence

- Chevvy Taxi work considered outdoor social distance where possible
- Safety Boat rescue single helm or bubble crew relaxed - reduce close contact within rescue
- Changing rooms & internal showers
 External heated shower provided
- Early season –catering & bar watch this space!

Follow up more info etc - generally just ask



Training can be provided on all aspects of club activity

Race Training

RO Training

Powerboat, Safety boat and RIB driving

Many other aspects

Follow up information – just ask Links to explain the handicap systems

NHC for Cruisers

https://www.rya.org.uk/SiteCollectionDocuments/technical/Web%20Documents/NHC/RuleandGuidance%202015.pdf

Portsmouth Yardstick

https://www.rya.org.uk/racing/Pages/portsmouthyardstick.aspx

https://www.rya.org.uk/racing/running-racing/portsmouth-yardstick#

IRC rating rule

https://ircrating.org/irc-certificate/what-is-irc/



- Demo of the Strangford Lough regattas website
 - Search where it is http://www.strangfordloughregattas.co.uk/index.php
 - Competitor lists
 - Dates NoR SIs
 - Results



Race organisation inc calendar – NoR & Sis
 Calendar overview with club fit

The whole volunteer team

Marks & committee boat/RO briefcase

RO

Safety Boat

Chevvy (Covid impact)

Results – assistance required



Your time for questions!

To be handled direct if possible

Follow up questions post conference to any of the club emails:-Conference related – gp14edyc@talktalk.net Training Related – edycprincipal@gmail.com

General club – edycsec@gmail.com

crossing the line

Crossing the line is controlled by our SIs

7.4 At the end of each round all boats must sail through the start line in the same direction that they started.

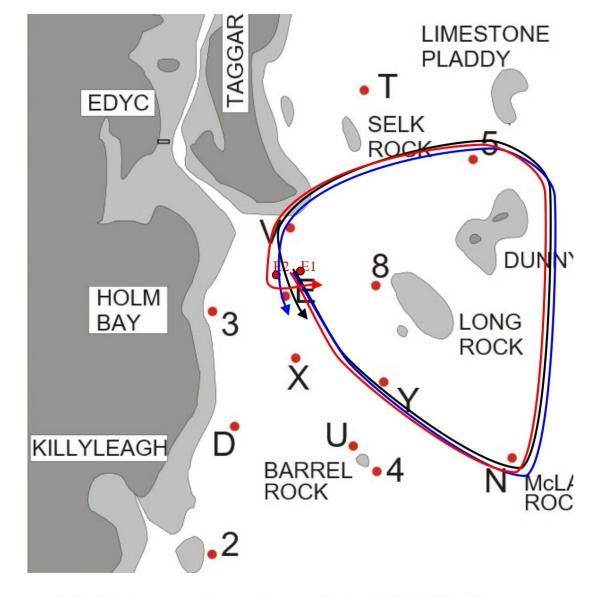
Finishing is defined by the RRS Definition – one of the early ones.

A boat finishes when , after starting, any part of her hull crosses the finishing line from the course side.

We may not change a definition.

The RO may adjust the line - especially in relation to finish.

To hook or not to hook



Wind SE course chosen letters DC which is N 5 V Call committee boat E Line laid square to wind shown E1 Line moves due to tide or wind to E2

